After Sales Technical Documentation

NHE-5/NHK-5 DISASSEMBLY INSTRUCTIONS

AMENDMENT RECORD SHEET

Amendment Number	Date	Inserted By	Comments

Page 2 Original 06/96

NHE-5/NHK-5 DISASSEMBLY INSTRUCTIONS Contents

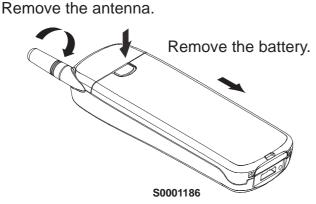
Disassembly Instructions

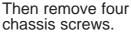
Page 4

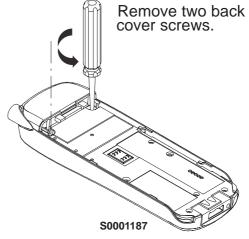
Original 06/96 Page 3

Disassembly Instructions

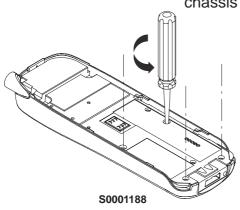




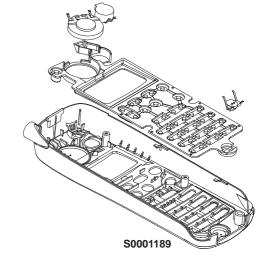


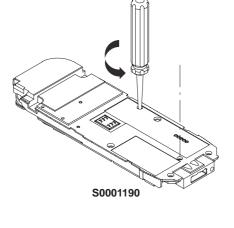


Now the keyboard rubber and audio components can be lifted off.



Then unscrew two UI module screws.

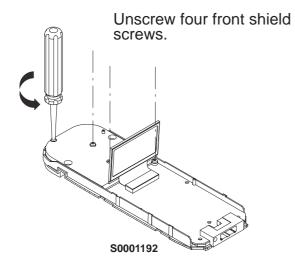


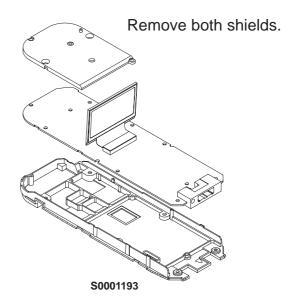


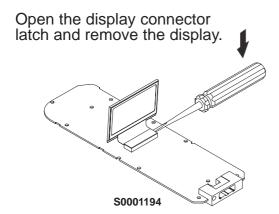


Page 4 Original 06/96

S0001191







Original 06/96 Page 5

This page intentionally left blank.

Page 6 Original 06/96